



# **INSTALLATION & OPERATING INSTRUCTIONS**

# **SYNCHRONOUS TIMERS**

TALENTO 111 DAILY PROGRAMME
TALENTO 121 1 HOUR PROGRAMME
TALENTO 171 WEEKLY PROGRAMME

# **QUARTZ TIMERS WITH RUNNING RESERVE**

TALENTO 211 DAILY PROGRAMME TALENTO 271 WEEKLY PROGRAMME

### **QUARTZ TWO CHANNEL TIMERS**

TALENTO 202 WEEKLY & DAILY PROGRAMMES
TALENTO 212 2 SEPARATE DAILY PROGRAMMES

### **INSTALLATION - GENERAL NOTES:**

INSTALLATION SHOULD BE CARRIED OUT IN ACCORDANCE WITH THE CURRENT EDITION OF THE I.E.E. WIRING REGULATIONS. ALL TERMINALS ARE SUITABLE FOR FIXED CABLES, AND FOR FLAXIBLE CABLES OR CORD. SWITCH THE SUPPLY OFF AT THE MAINS. MEANS OF DISCONNECTION FROM THE SUPPLY HAVING AT LEAST 3mm CONTACT SEPARATION IN ALL POLES MUST BE INCORPORATED IN THE FIXED WIRING MAINS SUPPLY

### **SWITCHING TIMES**

ONE HOUR -- TALENTO 121, MINIMUM1.25 MINUTE.

TWENTY FOUR HOUR -- TALENTO 111,211,202 & 212, MINIMUM SWITCHING TIME: 15 MINUTES. SEVEN DAY -- TALENTO 111, 211, 202 & 212, MINIMUM SWITCHING TIME: 2 HOURS.

NOTE: WEEKDAYS ARE PRINTED IN ABBREVIATIONS OF THREE LANGUAGES.

### **OPTIONAL WALL SURFACE-MOUNT AVAILABLE**

3 MODULE WIDE ENCLOSURE ARTICLE NUMBER 03.53.0083.2 6 MODULE WIDE ENCLOSURE ARTICLE NUMBER 03.59.0046.2

### **SETTING UP**

ROTATE MINUTE HAND UNTIL ARROWHEAD ON CLOCK FACE, ALIGNS WITH CORRECT TIME ON OUTER DIAL. I.e. 8 = 8.00 a.m., 18 = 6.00 p.m. (see figure 1).

WHEN SETTING UP SEVEN DAY VERSION (TALENTO 171, 271 & 202), ALIGN CORRECT TIME ON OUTER DIAL, WITHIN CURRENT DAY SECTOR OF DIAL.

TO SET ON/OFF TIMES, MOVE ALL TAPPETS OUT BETWEEN ON AND OFF TIMES REQUIRED POSITION i.e. TO SET ON AT 8.00 a.m. AND OFF AT 11.00 a.m. MOVE ALL TAPPETS TO OUTER POSITION, SET ANY OTHER ON/OFF TIMES IN A SIMILER MANNER.

#### **MANUAL SWITCH**

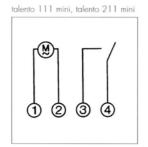
THE MANUAL SWITCH CAN BE MOVED TO OVERRIDE THE TIMED SELECTION:

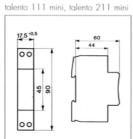
IN POSITION 1 THE TIMESWITCH IS PERMANENTLY ON IRRESPECTIVE OF TAPPET POSITIONS.

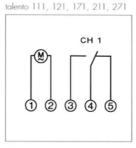
IN **CLOCK FACE** POSITION THE TIMESWTICH IS OPERATING ON TIMED CONTROL AND WILL SWITCH ON AND OFF AS DETERMINED BY TAPPET POSITIONS.

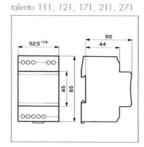
IN POSITION **0** THE TIMESWITCH IS PERMANENTLY OFF IRRESPECTIVEW OF TAPPET POSITIONS.

THE MANUAL SWITCH MUST BE RETURNED TO **CLOCK FACE** POSITION TO RESTORE THE TIMED FUNCTION.







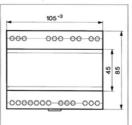


CH 1 CH 2

(M) CH 1

(CH 2

(1) 2 3 4 5 6 7 8



talento 202, 212 talento 202, 212